4th Grade Summer Reading Assignment

Students are required to read **one chapter book by author Beverly Cleary** and to complete a "Flipbook" book report for their chosen book. I have attached a list of Beverly Cleary books. Please choose a book from this list.

Your child will also be required to complete a **summer reading log** that will record their time spent reading during the summer. In addition to the Beverly Cleary book for the book report, students are asked to read at least **8 books** of their choice and record them on the attached "Summer Reading Log". The 8 books of choice do not have to be a chapter book. These books can be picture books, as long as the book is an Accelerated Reader Level of 2.3 or higher! The book report and reading log are due on the first day of school.

Attached you will find:

- Beverly Cleary Book List
- Beverly Cleary website information
- Material List for Book Report (Flipbook)
- Instructions for the Book Report (Flipbook)
- Book Report (Flipbook Pages)
- Summer Reading Log

Have a wonderful summer! Happy Reading!

"Miss" Brandi



Beverly Cleary Book List

Ramona Quimby, Age 8 Ramona The Pest Ramona The Brave Socks Ribsy Ralph S. Mouse Beezus and Ramona Henry and Ribsy Ramona and Her Mother Ramona and Her Father **Remember, you must read one book from the list and complete the attached book report (Flipbook).**

Beverly Cleary Website

www.beverlycleary.com

Materials Needed for Book Report

Copy of pages for Flipbook

Glue

Scissors

Colored Pencils, Crayons, or Makers

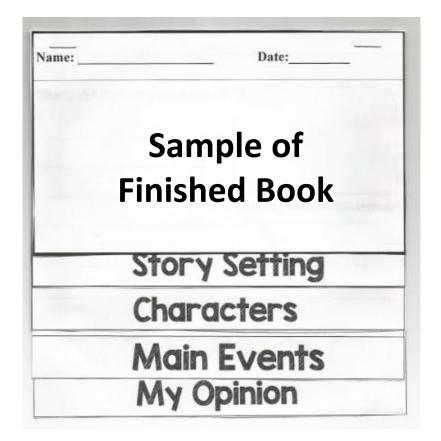
Instructions for Flipbook

- 1. Make a copy of each of the pages for Flipbook.
- 2. Complete each page of the Flipbook.
- 3. Cut out pages of Flipbook.
- 4. Arrange pages from smallest to largest and glue or staple at top. There are 5 pages in completed Flipbook.

4th Grade Summer Reading Log

Name_____

DATE	BOOK TITLE	PAGES READ	PARENT'S INITIAL



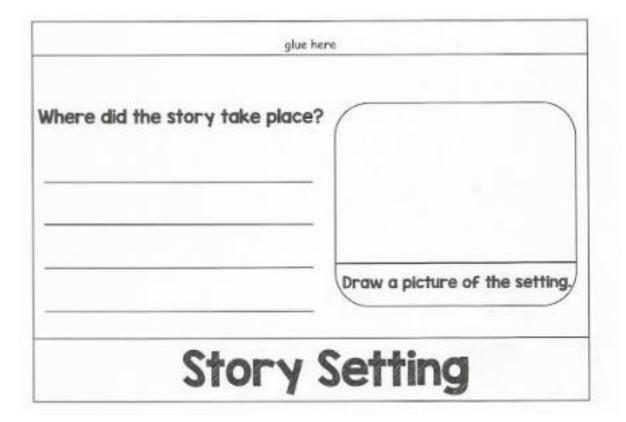
Name:	Date:	




Cover

- 1. Write the title and author of your book on cover.
- 2. Illustrate the cover with a picture to go with your book.
- Flip Book Page 1

- 3. Be creative!
- 4. Be neat.





Flip Book Page 2 & 3

glue here		
Tell about three important events in the story.		
Event #I:		
Event #2:		
Event #3:		
	Main Events	



Flip Book Page 5